BMJ. 2015; 350: h369. PMCID: PMC4707529 PMID: 25731881

Published online 2015 Mar 2. doi: 10.1136/bmj.h369: 10.1136/bmj.h369

State of the Art Review

Assessment and management of behavioral and psychological symptoms of dementia

Helen C Kales, professor of psychiatry; director, program for positive aging; associate director for mental health and aging research, geriatrics center, University of Michigan; research scientist, VA Center for Clinical Management Research and geriatric research education and clinical center, VA Ann Arbor Healthcare System, 1,2,3 Laura N Gitlin, professor, schools of nursing and medicine; director, center for innovative care in aging, Johns Hopkins University, 4,5,6 and Constantine G Lyketsos, Elizabeth Plank Althouse professor; director, Johns Hopkins Memory and Alzheimer's Treatment Center⁷

Correspondence to: H C Kales kales@umich.edu

Copyright © BMJ Publishing Group Ltd 2015

Abstract

Behavioral and psychological symptoms of dementia include agitation, depression, apathy, repetitive questioning, psychosis, aggression, sleep problems, wandering, and a variety of inappropriate behaviors. One or more of these symptoms will affect nearly all people with dementia over the course of their illness. These symptoms are among the most complex, stressful, and costly aspects of care, and they lead to a myriad of poor patient health outcomes, healthcare problems, and income loss for family care givers. The causes include neurobiologically related disease factors; unmet needs; care giver factors; environmental triggers; and interactions of individual, care giver, and environmental factors. The complexity of these symptoms means that there is no "one size fits all solution," and approaches tailored to the patient and the care giver are needed. Non-pharmacologic approaches should be used first line, although several exceptions are discussed. Non-pharmacologic approaches with the strongest evidence base involve family care giver interventions. Regarding pharmacologic treatments, antipsychotics have the strongest evidence base, although

¹Section of Geriatric Psychiatry, Department of Psychiatry, University of Michigan, Ann Arbor, MI 48109, USA

²Department of Veterans Affairs, Center for Clinical Management Research, Ann Arbor, MI, USA

³Geriatric Research Education and Clinical Center, VA Ann Arbor Healthcare System, Ann Arbor, MI, USA

⁴Department of Community Public Health, School of Nursing, Johns Hopkins University, Baltimore, MD, USA

⁵Division of Geriatrics and Gerontology, School of Medicine, Johns Hopkins University, Baltimore, MD, USA

⁶Center for Innovative Care in Aging, Johns Hopkins University, Baltimore, MD, USA

⁷Department of Psychiatry and Behavioral Sciences, Johns Hopkins Bayview and Johns Hopkins University, Baltimore, MD, USA

the risk to benefit ratio is a concern. An approach to integrating non-pharmacologic and pharmacologic treatments is described. Finally, the paradigm shift needed to fully institute tailored treatments for people and families dealing with these symptoms in the community is discussed.

Introduction

Behavioral and psychological symptoms of dementia are defined as signs and symptoms of disturbed perception, thought content, mood, or behavior. They include agitation, depression, apathy, repetitive questioning, psychosis, aggression, sleep problems, wandering, and a variety of socially inappropriate behaviors. One or more symptoms will affect nearly all people with dementia over the course of their illness. These symptoms are among the most complex, stressful, and costly aspects of care, and they lead to a myriad of poor patient health outcomes, including excess morbidity, mortality, hospital stays, and early placement in a nursing home. Most people with dementia are cared for in the home by family care givers, and these symptoms are strongly associated with stress and depression in carers, as well as reduced income from employment and lower quality of life. $\frac{6}{7}$ 8

This review covers the prevalence, types, outcomes, and causes of behavioral and psychological symptoms of dementia. It also describes a conceptual model that integrates factors related to neurobiology, the person with dementia, the care giver, and the environment. It details the evidence base for non-pharmacologic and pharmacologic treatments, as well as an approach to assessing behaviors and deriving treatment plans. The approach draws on our conceptual model and existing treatment plans informed by evidence. Finally, the article discusses a paradigm shift that will be needed to fully integrate tailored treatments into routine clinical care for people with dementia and families dealing with these symptoms. We realize that long term care facilities have more people in later stages of dementia with troubling behavioral and psychological symptoms. However, this review focuses on community dwelling patients with dementia because these symptoms often precipitate admission to long term care, are associated with higher use of healthcare facilities, and are often the most distressing aspect of providing family care.

Sources and selection criteria

We identified articles for this review through searches of publications listed by PubMed from January 1992 to 1 June 2014 (a period judged to capture the most important work on dementia care, care giving, and behavioral and psychological symptoms of dementia (BPSD)). We used the search terms "behavioral and psychological symptoms of dementia", "BPSD", "neuropsychiatric symptoms of dementia", "behavioral symptoms of dementia", "disruptive behaviors", "nonpharmacologic interventions/strategies/treatment", "psychosocial interventions/strategies/treatment", "pharmacologic treatment", "medications", and "adverse effects". We focused on community dwelling patients with dementia. We also searched for recent published systematic reviews, meta-analyses, Cochrane reviews, and community based randomized controlled trials (RCTs) of non-pharmacologic or pharmacologic treatments from January 2001 to 1 June 2014 with behavioral and psychological symptoms of dementia as an outcome. We reviewed only articles published in English and also excluded those published in non-peer reviewed journals. In addition, we searched PubMed and websites of medical organizations for published guidelines on dementia

care that included treatment for behavioral and psychological symptoms of dementia. The final reference list was based on highest relevance to the topics covered in the review. We included publications of AHRQ (Agency for Healthcare Research and Quality) classes I-IV (I: well designed RCTs or meta-analysis or multiple well designed RCTs; II: well designed non-randomized controlled trials; III: observational studies with controls; IV: observational studies without controls) because of the limited evidence base on the treatment of these symptoms. Our data synthesis and recommendations were developed using existing evidence and our clinical experience.

Prevalence

Dementia was estimated to affect 44 million people worldwide in 2013. This number is expected to reach 76 million in 2030 and 135 million by $2050.^9$ Families are profoundly affected because over 75% of people are cared for by family or friends at home. In the United States in 2013, 15.5 million family members and friends provided 17.7 billion hours of unpaid care to people with Alzheimer's disease and other dementias. The Cache County study found that the five year prevalence of behavioral and psychological symptoms of dementia (at least one symptom) was 97%, with the most common symptoms being apathy, depression, and anxiety. Many other studies have replicated the finding that nearly all people with dementia experience one or more of these symptoms at some point during their illness. $\frac{2}{12}$ $\frac{13}{14}$ $\frac{15}{16}$ Symptoms often co-occur (for example, depression and anxiety; and wandering and sleep problems), increasing their impact even more. Thus, the number of people with dementia and behavioral symptoms is huge and the impact on families is profound and far reaching.

Types of behavioral and psychological symptoms of dementia

These symptoms (also known as neuropsychiatric symptoms of dementia) occur in clusters or syndromes identified as psychosis (delusions and hallucinations), agitation, aggression, depression, anxiety, apathy, disinhibition (socially and sexually inappropriate behaviors), $\frac{18}{19}$ motor disturbance, night-time behaviors, and appetite and eating problems (box). $\frac{20}{21}$

Types of behavioral and psychological symptoms of dementia*

Delusions (distressing beliefs) Hallucinations Agitation:

- Easily upset
- Repeating questions
- Arguing or complaining
- Hoarding
- Pacing
- Inappropriate screaming, crying out, disruptive sounds

- Rejection of care (for example, bathing, dressing, grooming)
- Leaving home

Aggression (physical or verbal)

Depression or dysphoria

Anxiety:

- Worrying
- Shadowing (following care giver)

Apathy or indifference

Disinhibition:

- · Socially inappropriate behavior
- Sexually inappropriate behavior

Irritability or lability

Motor disturbance (repetitive activities without purpose):

- Wandering
- Rummaging

Night-time behaviors (waking and getting up at night)

*Based on modified neuropsychiatric inventory-Q categories. Some behaviors under agitation need more research to determine whether they are part of agitation or their own entity (for example, rejection of care).

Although these symptoms are seen almost universally in dementia, regardless of the underlying cause, some types of dementia are associated with certain behaviors. For example, depression is more common in vascular dementia and hallucinations are seen more often in Lewy body dementia than in Alzheimer's disease. People with frontotemporal dementia often exhibit behaviors typical of executive control loss, such as disinhibition, wandering, social inappropriateness, and apathy. 22 23 24

These symptoms occur across all stages of dementia, although their type and prominence depend on the stage. For example, anxiety and depression are common in early stage Alzheimer's disease and may worsen with progression. Agitation (a broad category that includes excessive psychomotor activity such as pacing, trailing, restlessness, dressing and undressing, and emotional distress) is common, persistent, and may increase with disease severity. 25 26 27 28 Apathy is commonly reported by family members across all stages of dementia and tends to worsen over time, whereas delusions, hallucinations, and aggression are more episodic and more common in moderate to severe stages of the disease. 2

Outcomes of behavioral and psychological symptoms of dementia

Although cognitive symptoms are the hallmark of dementia, behavioral and psychological symptoms often dominate both the presentation 29 30 and course of disease, 3 4 5 31 creating the most difficulties for people with dementia, their carers, and providers. Unlike cognitive and functional deficits, for which there is a downward trajectory of decline, these symptoms tend to fluctuate episodically but may last for six months or more. Their episodic nature contributes to the complexity of their prevention and management.

Behavioral and psychological symptoms of dementia commonly lead to early placement in a nursing home, $\frac{3}{4}$ as well as excess morbidity, mortality, and hospital admissions. A third of dementia care costs have been attributed to the management of these symptoms owing to greater use of health services, direct care costs, and family time spent in daily oversight. Although patients with untreated behavioral and psychological symptoms have faster disease progression than those without such symptoms, it is not yet clear whether treating these symptoms slows decline.

Behavioral and psychological symptoms of dementia are also associated with poor care giver outcomes, including reduced quality of life, worse health, and reduced income from employment. $\frac{6}{7}$ $\frac{7}{8}$ Care givers managing such symptoms are more distressed or depressed (or both) than carers of people with dementia alone or with other chronic diseases. $\frac{34}{9}$ Managing wandering, repetitive vocalizations, sleep disturbances, and other symptoms such as resisting or refusing care and restlessness are among the most problematic and distressing aspects of care provision. $\frac{2}{9}$ $\frac{8}{35}$ $\frac{36}{36}$

Causes of behavioral and psychological symptoms of dementia

Because cognitive decline alone cannot explain these symptoms, various contributory factors have been identified, which can be categorized as factors related to the person with dementia (neurobiologically related disease factors, acute medical illness, unmet needs, and pre-existing personality and psychiatric illness factors), care giver factors, and environmental factors. Figure 1 is a conceptual model that depicts how degeneration caused by dementia changes the ability of people with dementia to interact with others (especially their care givers) and the environment. Dementia may also directly cause symptoms by disrupting brain circuitry involved in behavior and emotion. Care giver and environmental effects can also trigger behaviors independently or in interaction with the circuit disruptions seen in brain degeneration. All of this suggests a need for approaches that are tailored to the patient and care giver to assess behaviors and the context in which they occur, derive and help families implement a treatment plan, and evaluate its effectiveness.

Factors related to the person with dementia

Neurobiological underpinnings Advances in neuroscience have shown that there are extensive and reciprocal connections between brain centers that govern emotion and cognition. Over the past three decades, structural and functional neuroimaging and biomarker investigations have provided a greater understanding of the neurobiological basis of behavioral and psychological symptoms of dementia. The circuit model theorizes that three or more frontal-subcortical circuits

have frontal, basal ganglia, and thalamic components that affect human behavior. These circuits comprise the dorsolateral circuit (which mediates planning, organization, and executive function), the prefrontal-basal ganglia circuits (which mediate motivated behavior), ³⁸ and the orbitofrontal circuit (which mediates inhibitory control and conformity with social norms). ³⁹ Behavioral and psychological symptoms of dementia could result from synaptic or circuit disconnections in these networks. There are also five large scale overlapping and reciprocal "cortico-cortical" networks involved in emotion and cognition. ³⁷ ⁴⁰ ⁴¹ ⁴² The ascending monoaminergic system also plays a role—cell bodies of neurons primarily located in the brain stem that produce serotonin, norepinephrine (noradrenaline), and dopamine widely project to virtually all brain regions to mediate behavior. ³⁹ Lastly, glutamate mediated excitatory neurotoxicity may also play a role.

Neuroimaging and biomarker investigations have increased our understanding of these symptoms and identified defects that are associated with certain symptoms. $\frac{43}{3}$ For example:

- Depression: decreased monoaminergic neurotransmitter function and decreased frontoparietal metabolism
- Apathy: structural atrophy and functional deficits in medial and frontal regions (associated with motivation and reward mechanisms)
- Agitation and aggression: cortical dysfunction in the anterior cingulate, insula, lateral frontal, and lateral temporal regions; deficits in cholinergic transmission (over and above that seen in dementia itself); and increased D2/D3 receptor availability in the striatum.

Acute medical conditions Undiagnosed medical conditions are also important contributors. People with dementia may be disproportionately affected by pain and undiagnosed illnesses compared with those without cognitive impairment. In a study of community dwelling older adults with dementia, 36% had undetected illness that was associated with behavioral and psychological symptoms, including agitation, repeated questioning, crying out, delusions, and hallucinations. Pain is associated with aggressive behavior in patients with dementia, and pain management can reduce such behaviors. Finally, side effects of drugs or drug-drug interactions can give rise to these symptoms.

Unmet needs In the need-driven dementia-compromised behavior (NDB) model, 49 behavioral and psychological symptoms of dementia are viewed as an expression of unmet needs or goals (physical, psychological, emotional, or social). The loss of ability to express needs or goals verbally leads the person with dementia to communicate and express needs through various behaviors. This model emphasizes the interaction between individual characteristics and fluctuating environmental factors that may cause stress or discomfort. The model also recognizes that lack of meaningful activity may develop into unmet needs. 50

Pre-existing personality and psychiatric illnesses Clinical experience suggests that longstanding personality patterns and characteristics may affect the development of behavioral and psychological symptoms of dementia—the loss of inhibitory control may accentuate premorbid personality traits. More studies are needed to understand this association. Lifelong psychiatric disorders

(such as major depression, anxiety, bipolar disorder, and schizophrenia) and their management (for example, treatment with antidepressants, anxiolytics, mood stabilizers, and antipsychotics) may also affect the development of these symptoms.

Factors related to care givers

One of the complexities of dementia relates to the special role of family care givers. Levels of psychological distress and stress are higher, whereas self-efficacy, subjective wellbeing, and physical health are significantly lower in those who care for people with dementia than in other care givers. When compared with non-care givers, these differences are even greater. Various studies show that rates of depression range from 23% to 85% in people caring for patients with dementia, $\frac{54}{55}$ and from 16% to 45% in those caring for patients with anxiety. $\frac{35}{56}$ $\frac{57}{58}$

Stress and depression among care givers increase when managing behavioral and psychological symptoms of dementia. ⁵⁹ In turn, such symptoms may be triggered or exacerbated when a care giver is stress or depressed. ³⁴ In addition, factors related to the care giver, such as negative communication styles (anger, screaming, or negative affect), coping abilities and strategies, and the mismatch between care giver expectations and the stage of illness can also trigger or worsen symptoms. ⁶⁰

Assessments of these symptoms also depend on a proxy report; however, care giver stress, burden, depression, culture, and other factors may influence how carers report symptoms. 61 Both pharmacologic and non-pharmacologic treatments for symptoms depend on others to carry them out. The extent to which care givers are "ready" and able to implement strategies is important, particularly with non-pharmacologic strategies that may not be fully understood, require changes in care giver behavior that are challenging to achieve, or are judged too stressful or complicated to be implemented by care givers. Finally, providers are also dependent on the care giver to evaluate the impact of interventions.

Environmental triggers

The progressively lowered stress threshold model provides a framework with which to understand and reduce challenging behaviors by reducing internal and external stressors. Because people with dementia have progressive difficulty processing and responding to environmental stimuli, behaviors vary with disease stage and environmental stimuli. With decreased ability to process stimuli, the stress threshold of the person with dementia becomes lower and the potential for higher levels of frustration increases; if unabated, serious anxiety and severe agitation can develop. Stress may be caused by changes in routine, too many competing or misleading stimuli, lack of stimuli, physical and social environmental changes, and demands that exceed functional ability. In another model, behaviors are viewed as occurring within an environmental context conceptualized as consisting of four hierarchically arranged, interacting layers:

- Objects (physical tools or items in the home)
- Tasks that compose daily life routines (dressing, bathing, toileting)

- Social groups and their organizations (household composition and other social resources)
- Culture (values and beliefs that shape the provision of care in the home). 65 66

Each layer may be difficult for a person with dementia to respond to or negotiate and will need to be modified to balance the demands imposed by that aspect of the environment as the person's level of competency or abilities decline.

Prevention

To our knowledge, no studies have examined the impact of prevention on the development of behavioral and psychological symptoms of dementia. Future research should assess:

- How often mild symptoms progress to more severe ones
- Whether screening and monitoring for behavioral symptoms can identify behaviors at an early stage and alter their course
- Whether screening for risk factors for behavioral symptoms and then modifying them can prevent occurrences.

Treatment

Because of the complex causes of behavioral and psychological symptoms of dementia, a "one size fits all" solution does not exist. Furthermore, given the role of care givers (family and professional care givers), management involves thinking beyond patient centered care and considering the special role of carers. Care of behavioral and psychological symptoms of dementia in community dwelling people with dementia requires a care giver and patient centered focus. Here we present the current evidence for non-pharmacologic and pharmacologic treatments. We also describe an approach that integrates treatment modalities of both types in an approach tailored to the patient and care giver (again focusing on community dwelling people with dementia). The quality and strength of evidence supporting the treatments is described throughout.

Non-pharmacologic treatments

Non-pharmacologic treatments encompass a vast array of behavioral, environmental, and care giver supportive interventions. Numerous guidelines, medical organizations, and expert groups recommend non-pharmacologic strategies as the preferred first line treatment approach (except in emergency situations where there is imminent danger or safety concerns). $\frac{67 \text{ } 68}{69 \text{ } 70}$ However, these strategies have largely not been translated into real world clinical management and standard care. $\frac{71}{100}$

Drugs are preferred over non-pharmacologic strategies for several reasons: lack of provider training in the use of non-pharmacologic strategies, ⁷² time needed and lack of reimbursement for such approaches; lack of clear guidelines on dosing and timing of these strategies; and perceived lack of efficacy compared with drugs. Concerns about efficacy may be secondary to the hetero-

geneity of behavioral interventions encompassing everything from aromatherapy and massage to supportive interventions for care givers. Providers may be unclear about which non-pharmacologic approaches are effective and how to choose and implement them. Lack of efficacy in previous trials may have been due to small sample sizes, a lack of methodological rigor, and a focus on patients with more severe dementia and those living in residential settings. 73 74 75

There is a lack of clear agreement in the field about how to categorize non-pharmacologic interventions, but to link them to our model (fig 1) we group them into three categories: those targeting the person with dementia, those targeting the care giver, and those targeting the environment.

Approaches targeting the person with dementia The evidence for the following non-pharmacologic strategies for reducing symptoms is heterogeneous, and no positive or negative conclusions can be made for this group of interventions overall:

- Reminiscence therapy (discussion of past experiences)
- Validation therapy (working through unresolved conflicts)
- Simulated presence therapy (use of audiotaped recordings of family members' voices)
- Aromatherapy (use of fragrant plant oils)
- Snoezelen (placing the person with dementia in a soothing and stimulating environment known as a "snoezelen room")
- · Cognitive training and rehabilitation
- Acupuncture
- Light therapy. 76 77 78 79 80 81 82

Studies of interventions for specific behaviors (such as wandering and agitation) are even more limited than the studies looking at behavioral and psychological symptoms of dementia in general. Four systematic reviews of non-pharmacologic strategies found no evidence of benefit for physical activity or walking programs for wandering in randomized trials. ⁷⁶ Several randomized trials have found that engagement in physical activity and pleasant events reduced depression in persons with dementia living at home. 83 84 85 A recent systematic review found that exercise had no impact on mood, 86 although it may improve night-time sleep. 87 There is some evidence from a few RCTs that specific symptoms of aggression, agitation, and wandering were reduced with use of music therapy. Although these results are promising, more high quality RCTs are needed. 78 79 80 81 82 88 Strategies such as distraction, backing away, and leaving the room have been reported to be helpful for symptoms of aggression, but more high quality data are needed. 12 89 There is some evidence (based on two RCTs) that hand massage reduces agitation in the short term and that touch can encourage eating, but more RCTs are needed. 90 Studies in nursing home residents have suggested that agitation and aggression during bathing may be reduced by personalizing the bathing experience (for example, offering choices, creating a spa-like atmosphere), 91 but again more high quality studies are needed.

Interventions for family care givers In this type of approach, problem solving with a family care giver to identify precipitating and modifiable causes of symptoms is followed by efforts to modify these causes with selected non-pharmacologic strategies. Although the Resources for Enhancing Alzheimer's Caregiver Health (REACH II) initiative and REACH-VA involved generalized approaches

that incorporated good dementia care and support programs for carers, they also integrated a tailored problem solving approach for working with care givers with regard to behaviors. $\frac{92}{93}$ Both trials showed significant reductions in the frequency of behavioral symptoms.

The Tailored Activity Program (TAP) used eight sessions with occupational therapists to train care givers in customized activity based on the person with dementia's current and previous interests and cognitive and physical abilities. 94 It showed significant reductions at four months in the frequency of problem behaviors (P=0.14, Cohen's d=0.75) and care givers' appraisal of time they are "on duty" (P=0.001, Cohen's d=0.74).

The Care of Persons with Dementia in their Environments (COPE) study involved up to 12 contacts by health professionals to assess underlying medical problems and train care givers to identify care recipients' strengths and weaknesses to problem solve interventions. Results at four months included significant improvements in patients' functional dependence (adjusted mean difference 0.24, 95% confidence interval 0.03 to 0.44) and wellbeing of care givers (adjusted mean difference 0.22, 0.08 to 0.36).

The Advancing Caregiver Training (ACT) study used 11 visits by health professionals working with care givers to identify potential triggers of problem behaviors (including underlying medical causes) and train care givers to modify them. At four months' follow-up, improvement in target behaviors was significantly greater in the intervention group (67.5% v 45.8% for controls, χ^2 =8.7; P=0.002). The study also found significant reductions in care giver upset (adjusted mean difference –0.93, –1.76 to –0.10) and negative communications with people with dementia (–0.93, –1.69 to –0.17), as well as enhanced care giver confidence in managing behaviors (0.33, 0.08 to 0.58). Similar outcomes were found at 24 weeks, as well as a significant difference between the intervention and controls in improved ability to keep patients at home (46.5% v 17.6%; χ^2 =22.0; P=0.001).

A meta-analysis of 23 randomized clinical trials, involving almost 3300 community dwelling patients and their care givers, looked at interventions aimed at family care givers. It confirmed that such interventions significantly reduced behavioral symptoms (effect size 0.34, 0.20 to 0.48). Although the effect size was small, it is greater than that found in trials of antipsychotics for behavioral symptoms, as well as cholinesterase inhibitors for memory symptoms. $\frac{97}{98}$

Although this article focuses on community dwelling people with dementia, it should be noted that similar training approaches for staff caring for long term care patients have also been shown to be efficacious.

Environmental approaches These include tackling factors in the person's environment including:

- Being overstimulated (for example, excess noise, people, or clutter in the home) or understimulated (for example, lack of anything of interest to look at)
- Safety problems (for example, access to household chemicals or sharp objects or easy ability to exit the home)
- Lack of activity and structure (for example, no regular exercise or activities that match interests and capabilities)

• Lack of established routines (for example, frequent changes in the time, location, or sequence of daily activities).

A qualitative synthesis of 63 research studies on the effects of environmental interventions provided evidence for its role in preventing and reducing behavioral symptoms, such as wandering or agitation. Although 90% of the studies reviewed showed positive effects, most studies did not use randomized trials. Of 11 studies, six were conducted in long term care, two in dementia special care units, two in home environments, and one in different settings. All but one reported improvements in a wide range of outcomes, including behavioral symptoms, overall wellbeing, activity engagement, elopement behavior (attempting to leave the facility, nursing home, or living residence), and acceptance of care.

A wide range of environmental strategies have been tested, including reduction of clutter, use of color contrasts, and signage. Two RCTs that included training families in the use of these strategies at home also had positive outcomes. $\frac{100}{101}$ Because these strategies are often used in combination it is difficult to pinpoint one preferred approach; rather, a combination of adjustments to the environment seems to yield behavioral changes.

Summary The non-pharmacologic approaches with the strongest evidence base are those based on family care giver interventions, which have been shown to have greater effect than antipsychotics. These approaches typically provide the care giver with education and support, training in stress reduction or cognitive reframing techniques (or both), and specific skills in problem solving to manage behavioral symptoms. They include increasing the activity of the person with dementia; enhancing communication with the person with dementia; reducing the complexity of the physical environment; and simplifying tasks for the person with dementia. Individual non-pharmacologic approaches (such as music and physical activity) may be used within such approaches as tailored activities.

Adverse events Although non-pharmacologic strategies do not carry the level of risk associated with drugs, the potential for adverse effects should not be ignored. Several studies have reported increased agitation with cognitive or emotion oriented interventions, and increased agitation and physical aggression have also been reported for sensory approaches such as music therapy, massage and touch therapies, and aromatherapy. $\frac{76}{102}$

Drug treatments

No drugs have been approved by the Food and Drug Administration for behavioral and psychological symptoms of dementia in the US, so all drugs are used off label. In Canada, however, risperidone is approved for symptomatic management of behavior in severe dementia.

Antipsychotics A systematic review of two meta-analyses (12 RCTs) and two additional RCTs found no clear evidence for efficacy of conventional antipsychotic agents. $\frac{103}{104} = \frac{105}{106} = \frac{107}{106} = \frac{1$

benefit for aggression (at doses of 1.2-3.5 mg/day; effect size -0.31, -0.49 to -0.13), but it is unclear whether this benefit outweighs the adverse effects of this agent (including extrapyramidal symptoms and sedation). $\frac{103}{104}$

There have been at least 15 RCTs of atypical antipsychotics for behavioral and psychological symptoms of dementia, but several of these are not in the public domain. Taken together, more than 5000 patients were involved and treated for 8-12 weeks in general. A meta-analysis found evidence for symptomatic efficacy of aripiprazole (three trials; standardized mean difference (SMD) -0.22, -0.36 to 0.08; Z=3.08; P=0.002) and risperidone (five trials; SMD -0.18, -0.29 to -0.08; Z=3.43; P=0.0006) but not olanzapine (five trials). There was insufficient evidence for quetiapine because the three trials used different selection criteria and outcomes and could not be statistically combined. Notably, most of the aripiprazole and risperidone trials were in nursing home patients. There was evidence that less severe cognitive impairment, the presence of psychosis, and being an outpatient were each associated with lower efficacy. A second meta-analysis found similar results with the exception that olanzapine was also found to be efficacious for agitation and aggression (dose 5-10 mg: weighted mean difference -0.77, -1.44 to -0.10; P=0.03), but not psychosis. $\frac{109}{100}$ The efficacy of risperidone appeared to be higher in a third meta-analysis in patients with more severe psychosis (effect size 0.29, 0.120 to 0.469). The overall effect size (total effect size minus placebo effect size) for atypical antipsychotics ranged from 0.16 (Z=3.89; P=0.0001) in one meta-analysis $\frac{105}{1}$ to 0.13 in another. $\frac{111}{1}$

The Clinical Antipsychotic Trial of Intervention Effectiveness-Alzheimer's Disease (CATIE-AD) was a 42 site double blind placebo controlled trial of 421 subjects with behavioral and psychological symptoms of dementia including psychosis, aggression, or agitation, which was followed for up to 36 weeks. The main outcome was time to discontinuation. No significant differences were found in overall time to discontinuation or in clinical improvement between treatment with antipsychotics and placebo. However, time to discontinuation for lack of efficacy favored risperidone (odds ratio 0.61, 0.41 to 0.89; P=0.01) and olanzapine (0.51, 0.35 to 0.74; P>0.001) over placebo, whereas time to discontinuation for adverse events favored placebo over drug treatments (olanzapine: hazard ratio 4.32, 1.84 to 10.12; P<0.001; risperidone: hazard ratio 3.62, 1.45 to 9.04; P=0.006). In the group of patients who received quetiapine, time to discontinuation for lack of efficacy was no different from that in the placebo group, and time to discontinuation for adverse events favored placebo (quetiapine: hazard ratio 3.58, 1.44 to 8.91; P=0.006). A sub-analysis of CATIE-AD data indicated that atypical antipsychotics may be more effective for particular symptoms such as anger, aggression, and paranoid ideas.

Adverse events with antipsychotics Adverse events associated with typical antipsychotics include all of those associated with atypical agents (below) as well as a greater risk of anticholinergic effects, hyperprolactinemia, postural hypotension, prolonged QT, sexual dysfunction, and extrapyramidal symptoms (including parkinsonism, dystonia, and tardive dyskinesia). $\frac{108}{113} \frac{114}{114}$

Atypical antipsychotics are associated with weight gain, diabetes, and the metabolic syndrome ¹¹⁵; cognitive worsening; seizures (clozapine); somnolence (clozapine, olanzapine, and quetiapine); extrapyramidal symptoms (risperidone) ¹⁰⁹; and abnormal gait (risperidone and olanzapine). ¹⁰⁸ Although limited data suggest that conventional antipsychotics may be associated with an in-

creased risk of stroke, the risk is more established with atypical antipsychotics and may be even higher than that with conventional antipsychotics. $\frac{116}{}$ Pooled data from risperidone trials indicate that it is associated with a threefold increased risk of cerebrovascular events, which may be a class effect for all antipsychotics (a meta-analysis showed that stroke occurred in 1.9% of the drug group versus 0.9% of the placebo group, with an odds ratio of 2.13, 1.20 to 3.75; Z=2.60; P=0.009). P=0.0091.

Finally, patients with Lewy body dementia are at increased risk of having adverse effects with antipsychotics and the effects are worse than in other patients with dementia, so extra caution should be used if prescribing these drugs for these patients.

In 2005, the FDA announced that, based on a re-analysis of 17 placebo controlled trials (several of which were unpublished), atypical antipsychotics were associated with a 1.7-fold increase in mortality compared with placebo. 117 118 As a result, it announced a black box warning for the use of atypical antipsychotics for behavioral and psychological symptoms of dementia. A meta-analysis found an odds ratio for mortality with these drugs of 1.54 (1.06 to 2.23; Z=2.28; P=0.02), with pooled events of 3.5% mortality for the drug versus 2.3% for placebo. A similar black box warning for conventional antipsychotics, based on two observational studies that showed increased risk of mortality in older adults using conventional versus atypical antipsychotics, was announced in 2008. 117 118 119

The meta-analysis also used combined data from two RCTs (risperidone-placebo and quetiapine-placebo) that had haloperidol arms (243 patients received haloperidol and 239 received placebo). It found 15 deaths (6.2%) with haloperidol and nine (3.8%) with placebo, resulting in an odds ratio of 1.68 (0.72 to 3.92; P=0.23). $\frac{120}{1.00}$

Subsequent observational studies have confirmed concerns about increased mortality in patients with dementia with conventional antipsychotics versus atypical antipsychotics, $\frac{121}{12}$ and atypical antipsychotics versus other psychotropic drugs. The three studies that found no increase in mortality with antipsychotics in patients with dementia had several methodological problems. These included examining prevalent users not new users, $\frac{123}{124}$ not controlling for exposure, $\frac{123}{124}$ problems with statistical power, $\frac{124}{125}$ not controlling for other psychiatric drugs, $\frac{125}{125}$ and varying lengths of follow-up. $\frac{125}{125}$

Most recently, a large retrospective cohort study examined the mortality risk associated with individual antipsychotics using various methods to control for confounding. ¹²⁶ It looked at a national sample of more than 33 000 older veterans with dementia newly started on haloperidol, risperidone, olanzapine, quetiapine, or valproic acid and derivatives (as a non-antipsychotic comparator). Mortality was highest in those receiving haloperidol (relative risk 1.54, 1.38 to 1.73), followed by risperidone (reference, relative risk 1) and olanzapine (0.99, 0.89 to 1.10), then valproic acid (0.91, 0.78 to 1.06), and lastly quetiapine (0.73, 0.67 to 0.80). ¹²⁶ These results were found across all analyses (intention to treat, exposure, dose adjusted, propensity adjusted).

Antidepressants Tricyclic antidepressants have been shown to have limited benefit and potential risks in the treatment of depression in dementia. An earlier meta-analysis (four RCTs) suggested that selective serotonin reuptake inhibitors (SSRIs) had good tolerability and a favorable treatment response (effect size -0.93, -3.27 to 1.41), $\frac{127}{127}$ with a methodologically sound study indicating a good treatment response to sertraline (depression improvement effect size 0.68, F(1,41) 10.9; P=0.002). However, a recent meta-analysis of five studies on SSRIs reported a lack of clear benefit for depression. $\frac{128}{129} \frac{130}{131} \frac{131}{132} \frac{133}{134}$ It reported that studies differed in terms of depression diagnostic criteria, drug tested, and outcome measures, which could have accounted for overall lack of clear benefit for depression.

Antidepressants have also been used to target agitation and psychosis in dementia. A review of such trials found evidence for a reduction in agitation with sertraline and citalopram compared with placebo (mean difference -0.89, -1.22 to -0.57). Most recently, the Citalopram for Agitation in Alzheimer Disease (CITAD) study randomized 186 people with clinically significant agitation to receive a psychosocial intervention plus citalopram (target dose of 30 mg) or placebo for nine weeks. People taking citalopram showed significant improvement over placebo on several clinical measures (including clinical global impression of change (odds ratio 2.13, 1.23 to 3.69; P=0.01) and lower care giver distress (-2.70, -4.94 to --0.47; P=0.02).

More trials are needed to examine the dosing of citalopram in these patients (given concern about potential QT prolongation at 30 mg) and to compare efficacy between citalopram and atypical antipsychotics (an earlier study suggested that SSRIs may be as efficacious as atypical antipsychotics for treating agitation with no difference found on follow-up scores of symptoms). 137

Adverse events with antidepressants Tricyclic antidepressants are associated with orthostatic hypotension, seizures, glucose dysregulation, anticholinergic effects (dry mouth, urinary retention, constipation, and confusion), prolonged QT, weight changes, sexual dysfunction, and falls. Although safety considerations and current evidence favor SSRIs, adverse events do occur. These include nausea and vomiting; headaches; sleep changes; diarrhea; tremor; sexual dysfunction; hyponatremia, owing to the syndrome of inappropriate antidiuretic hormone secretion (in about 10% of patients), and gastrointestinal bleeding. In CITAD, worsening of cognition and QT prolongation were also seen in the citalopram group, although only a small number of patients met the gender specific threshold of QTc (three in the drug group and one in the placebo group). Although the FDA has issued a warning for QT prolongation and torsade de pointes with only citalopram (doses >20 mg) among the SSRIs, QT prolongation has been associated with SSRIs as a class. However, QT prolongation is associated with hundreds of drugs, and the literature on the association between QT prolongation and arrhythmias such as torsade de pointes is mixed. A subsequent observational study found no increased risk of ventricular arrhythmia or cardiac mortality with citalopram or sertraline.

Mood stabilizers Studies of valproic acid and derivatives have not shown treatment benefits for patients with behavioral and psychological symptoms of dementia. $\frac{142}{1}$ Two small trials of carbamazepine (n=51 and n=21) of less than six weeks' duration showed some benefit for agitation and global clinical outcomes. $\frac{143}{1}$ Data for other antiepileptic drugs are limited.

Adverse events with mood stabilizers Side effects of valproic acid and derivatives include sedation, gait disturbances, and tremor. Other risks include alopecia, thrombocytopenia, hyperammonemia, pancreatitis, liver injury, cognitive changes, and mortality. L26 145 Carbamazepine has been associated with hepatitis, serious blood dyscrasias, and cognitive changes.

Cholinesterase inhibitors and memantine Although a meta-analysis showed a small but significant improvement in behavioral and psychological symptoms of dementia with cholinesterase inhibitors over placebo during six months of treatment, the improvement may not be clinically significant (summary estimate 1.72 point improvement ν placebo on the 120 point neuropsychiatric inventory (NPI) scale, 0.87 to 2.57). Furthermore, the treatment effect was driven by two studies of metrifonate, which has never been approved by the FDA in the US owing to concerns about toxicity. In addition, donepezil showed no benefit for clinically significant agitation over 12 weeks in a large RCT, or for overall change in neuropsychiatric inventory scores in a longer term trial with up to four years' follow-up. 98

It has been suggested that cholinesterase inhibitors improve psychotic symptoms in Lewy body dementia. However, an RCT found no difference between rivastigmine and placebo on overall NPI scores or on a "Lewy body cluster" of symptoms (delusions, hallucinations, apathy, and depression). Although one RCT in Parkinson's disease dementia found no significant improvement in behavior with donepezil over placebo, a recent systematic review found that the use of cholinesterase inhibitors in this disease had a positive impact on behavioral and psychological symptoms of dementia (SMD -0.20, -0.36 to -0.06; P=0.01). However, use of cholinesterase inhibitors was associated with an increased risk of parkinsonian symptoms, such as tremor. $\frac{150}{100}$

Although data from RCTs of memantine in patients with moderate to severe dementia had indicated that it might also confer benefit, $\frac{151}{152}$ $\frac{153}{152}$ a recent trial specifically examining the efficacy of this agent for Alzheimer's dementia with agitation found no benefit over placebo. $\frac{154}{152}$

Adverse events with cholinesterase inhibitors and memantine Cholinesterase inhibitors are associated with diarrhea, nausea, and vomiting, and less commonly with symptomatic bradycardia and syncope. These drugs should therefore be used with caution in people with low resting heart rates. Memantine has been associated with dizziness, headache, confusion, and constipation.

Benzodiazepines RCTs comparing benzodiazepines with placebo for behavioral and psychological symptoms of dementia are lacking. Given serious concerns about adverse events, such agents are not recommended except for management of an acute crisis.

Adverse events with benzodiazepines Benzodiazepines are associated with excessive sedation, lack of coordination, dizziness, falls, worsened cognition, respiratory depression, possible dependency and withdrawal, and occasionally paradoxical disinhibition. 157

Agents under investigation Several RCTs are investigating new compounds for agitation and aggression in dementia. Compounds include:

- Scyllo-inositol: speculated to ameliorate amyloid pathology
- Prazosin: an α1 adrenoceptor antagonist used for hypertension and benign prostatic hypertrophy¹⁵⁸
- Brexpiprazole: an antipsychotic that is chemically similar to aripiprazole
- Dextromethorphan and quinidine 159
- Melatonin agonists
- $\Delta 9$ -tetrahydrocannabinol: the most biologically active isomer of tetrahydrocannabinol, a compound extracted from marijuana. $\frac{159}{}$

Summary of drug treatments

Of all agents currently used for behavioral and psychological symptoms of dementia, atypical antipsychotics have the strongest evidence base, although their benefits are moderate at best (effect size 0.13-0.16). Any such benefits must be balanced against the risk of adverse events, including mortality. The mortality findings among individual antipsychotic agents seem to be consistent with the tolerability profile of individual atypical antipsychotics in the CATIE-AD trial, where olanzapine and risperidone were more efficacious than either quetiapine or placebo, but quetiapine and placebo were better tolerated. Thus, although quetiapine (and valproic acid) may have a better safety profile than olanzapine and risperidone, this fact needs to be balanced against their reduced efficacy. This reflects the complex trade-offs that confront clinicians prescribing antipsychotics for these patients.

Antidepressants have shown limited benefit for depression in dementia. However, it has been theorized that because clinical trials often exclude severely depressed patients, the apparent treatment benefit may be reduced. Recent evidence indicates that citalopram may hold promise for the treatment of agitation in dementia, but more research is needed to determine the optimal dose given concerns about possible QT prolongation at 30 mg.

Tailoring assessment and management

More effective assessment and management of the behavioral and psychological symptoms of dementia is needed. Although a variety of scales and tools are available to describe and document these symptoms (such as the Cohen-Mansfield agitation inventory, 160 behavioral pathology of Alzheimer's disease, and BEHAVE-AD), 161 they are rarely used in real world settings to guide management. The short version of the NPI, the NPI-Q, 163 may strike the best balance between comprehensiveness and brevity.

If symptoms are not present, preventive measures can be put into place with care givers (counseling them about available resources, how to monitor for symptoms, the needs of the person with dementia—such as structured routines and activity—and the importance of self care). $\frac{164}{100}$

In terms of assessment, referring back to the conceptual model in fig 1, most of the contributory factors are potentially modifiable including:

- Factors related to the person with dementia (acute medical illness, underlying psychiatric illness, sensory deficits, and unmet needs)
- Factors related to the care giver (poor communication, emotional upset)
- Environmental factors (clutter, overstimulation, understimulation).

The provider should examine, exclude, and identify possible underlying and modifiable causes.

With regard to management, current evidence suggests that non-pharmacologic strategies, such as family care giver interventions, show greater effect than most drug treatments. However, drugs still have their place, especially for the management of acute situations where the safety of the person with dementia or family care giver may be at risk.

An evidence based standardized approach is needed that can detect and manage symptoms, carefully consider possible causes, and then integrate pharmacological and non-pharmacological treatments. We present an approach that we have developed in conjunction with a multidisciplinary national expert panel (composed of 12 US experts in dementia care from geriatric psychiatry, geriatric medicine, behavioral science, geriatric psychology, pharmacy, and nursing) to bridge this gap. The panel was organized and sponsored by the University of Michigan Program for Positive Aging in collaboration with the Johns Hopkins Alzheimer's Disease Research Center and the Center for Innovative Care in Aging. The approach that the panel synthesized, referred to as DICE, stands for "describe, investigate, create, and evaluate." The DICE approach assumes that a problem BPSD has been identified and brought to the provider's attention (fig 2). We have designed DICE to be used by any health professional and to work well within a team care setting that facilitates coordination among the implementation of medical, pharmacological, and non-pharmacologic strategies.

The DICE approach

Step 1: Describe The first step is to elicit a thorough description of the symptoms by accurately characterizing the symptoms and the context in which they occur through discussion with the care giver and the person with dementia (if possible). This description should include consideration of possible antecedents or triggers of the behavior. It is important to understand which aspects of the symptoms are most distressing or problematic to the person with dementia and the care giver, as well as their treatment goal.

Step 2: Investigate Once the symptoms are well characterized, the next step is for the provider to examine, exclude, and identify possible underlying and modifiable causes. Similar to the examination of delirium, the key to managing these symptoms is a thorough assessment of the underlying causes. Figure 3 depicts underlying causes that are potentially modifiable through intervention; we find it useful to think of the patient, care giver, and environment as an interacting triangle.

Undiagnosed medical conditions are important contributors. People with dementia may have disproportionately more pain and undiagnosed illnesses (such as urinary tract infection or anemia) than those without dementia. $\frac{44 \ 166}{160}$ An assessment of underlying causes also includes examining the current medication profile. It is crucial to investigate medical conditions such as urinary tract

infection and other infections, constipation, dehydration, and pain. It may be helpful to perform blood tests, such as blood glucose and electrolytes, complete blood count with differential, and urine analysis. Other important considerations include previous psychiatric comorbidity, limitations in functional abilities, severity of cognitive impairment, poor sleep hygiene, unmet needs, sensory deficits (hearing or vision), and boredom.

The care giver's historical relationship with the person with dementia, communication styles, expectations, overestimation and underestimation of the patient's abilities, and their own stress and depression may inadvertently exacerbate behaviors. An environment that is overstimulating or understimulating, or that is difficult for patients to find their way around, can also contribute to symptoms, as can a lack of predictable routines and pleasurable activities.

Step 3: Create In this step, the provider, care giver, person with dementia (if possible), and team collaborate to create and implement a treatment plan. Treatments can be categorized as medical, non-pharmacologic (referred to as "behavioral and environmental modifications" which target the patient, care giver, or environment (or a combination)) or pharmacologic. Figure 4 shows examples of various "create" interventions; although the examples depicted are general, there are many other possible interventions for specific symptoms.

In terms of medical treatments, the provider should prioritize responding to physical problems detected in the "investigate" step (such as prescribing antibiotics for a urinary tract infection, giving fluids for dehydration, or managing constipation). The treatment plan may also include stopping drugs that can have behavioral side effects if possible and evaluating whether other drug related side effects may be contributing to the symptoms. Effective pain management also has an important role and can reduce unnecessary psychotropic prescriptions. Good sleep hygiene measures should be instituted. Sensory impairments (hearing and vision) should be investigated and corrected—for example, by changing glasses prescriptions and providing hearing aids.

Providers should brainstorm behavioral and environmental approaches with the care giver, person with dementia (when possible), and other team members (such as visiting nurse, social worker, and occupational therapist). Care givers are crucial team members because they will be carrying out and evaluating the effects of the recommended interventions. Modeling a problem solving approach and involving carers in decision making is key (for example, teaching them how to identify problem symptoms and brain storm effective solutions) to long term success. Although there are many potentially effective strategies, depending on the person with dementia, the care giver, and the environment, five domains of generalized strategies represent "low-hanging fruit":

- Providing education for the care giver
- Enhancing effective communication between the care giver and the person with dementia
- Creating meaningful activities for the person with dementia
- Simplifying tasks and establishing structured routines
- Ensuring safety and simplifying and enhancing the environment. 36 44 93 95 96 167 168

Figure 4 lists examples of "create" strategies, including the five types of generalized strategy.

Because of the limited evidence base for psychotropic drugs, the following represents expert consensus based on the clinical experience of the expert panel. Psychotropic drugs should be used only after serious efforts have been made to mitigate target symptoms using behavioral and environmental modifications and medical interventions if needed, with three exceptions. In each exception, the psychotropic drug suggested would be used because of concerns about serious and imminent risk:

- Major depression with or without suicidal ideation (for example, an antidepressant)
- Psychosis causing harm or with great potential for harm (for example, an antipsychotic)
- Aggression causing risk to self or others (for example, an antipsychotic or citalopram).

Given that psychosis and aggression may have underlying medical causes (for example, a urinary tract infection) and may impede the investigation of such causes, drugs may also be used as a temporizing measure for harmful symptoms during the "describe" and "investigate" steps (fig 2).

Close follow-up is needed to monitor for potential adverse effects of psychotropic drugs, and use should be time limited because behavioral and psychological symptoms of dementia may resolve over time, with or without drug treatment. If providers elect to use psychotropics, it is important to remember that their use in the treatment of these symptoms is not approved by the FDA, and that the risk:benefit ratio of the drug use must be carefully evaluated.

Psychotropic drugs are not likely to improve memory problems, not paying attention or caring about what is going on, repetitive verbalizations or questioning, rejection or refusal of care, shadowing, wandering, and behaviors that are dangerous to self (such as ingesting foreign material) or inappropriate (undressing in public).

Step 4: Evaluate The final step is to assess whether recommended strategies were attempted and implemented effectively, whether the target symptoms improved, whether the care giver's distress was reduced, and whether there were any unintended side effects or consequences. If psychotropic drugs were judged to be needed, it is important to consider a trial of dose reduction or discontinuation to ensure that the drug is still needed. Because behaviors change and fluctuate over the course of dementia, ongoing monitoring is essential, and removal of interventions, especially drugs, should be considered at regular intervals (for example, Canadian consensus guidelines suggest every three months). Such discontinuation trials are supported by a recent systematic review, which suggests that antipsychotics can be stopped in many of these patients, although caution should be exercised with those who have had severe symptoms. 170

Once a symptom has resolved, ongoing monitoring for new behaviors, safety, care giver distress, and ongoing use of the strategies learnt during the DICE process for symptom management should continue. Previous trials have shown that care givers can learn what triggers symptoms in the person they are caring for and often become adept at spotting these triggers before the symptoms fully develop.

Future directions and research

Our approach might be used to better subtype behavioral and psychological symptoms of dementia in future trials. It could also be used to focus on particular symptoms at randomization, coupled with a systematic treatment approach—for example, a behavioral or environmental intervention using the DICE method first, followed by psychotropic testing. Future research is needed to compare the effectiveness of non-pharmacologic and pharmacologic strategies; understand the underlying biobehavioral mechanisms by which non-pharmacologic strategies work; and identify whether approaches such as the DICE method improve care and reduce costs to families and health systems, hospital admissions, and nursing home placements. A current US National Institutes of Health trial is examining the use of DICE paired with technology in an RCT of care givers.

Guidelines

Current guidelines for the management of behavioral and psychological symptoms of dementia include those from the UK National Institute for Health and Care Excellence (NICE),⁶⁸ American Psychiatric Association,⁷⁰ ¹⁷¹ and American Geriatrics Society.⁶⁷ All recommend the use of non-pharmacologic behavioral strategies as first line, but none present the full evidence base for these approaches or give weight to the evidence for one non-pharmacologic approach over another. In terms of pharmacologic strategies, the guidelines discuss the risks of use of antipsychotic drugs but also do not detail the literature for comparative risk between individual antipsychotics and with other psychotropic drugs.¹²² ¹²⁶ The NICE guideline offers the most comprehensive approach to assessment of underlying causes.

Discussion and challenges

The DICE approach emanates directly from successful care giver research interventions (REACH, ACT, COPE) and is compatible with the "person centered" approach commonly used in Europe. Our approach distils the content of earlier approaches as well as principles of good care (for example, assessment of underlying causes) into a streamlined, easy to use, algorithmic format.

However, tailoring treatments in this way is challenging in current care settings. Even if health professionals are adequately trained, the current US system does not allow time spent in such approaches to be reimbursed. So writing a prescription for a drug that might be modestly effective at best, and dangerous at worst, is the most common first line action.

Primary care providers also need better training in understanding the importance of assessing these symptoms, and their causes and management. They should also be reimbursed for time spent on approaches like DICE and have better access to backup specialty services (such as geropsychiatry and occupational therapy). It is our hope that healthcare systems will recognize the benefits of such approaches and compensate providers for time spent on the prevention, assessment, and management of behavioral and psychological symptoms of dementia.

In community settings, there needs to be a shift of resources from paying for psychoactive drugs and emergency room and hospital stays to adopting a more proactive approach. Although the proposed modification in healthcare organization would be a huge undertaking in most jurisdictions, without such a change policy makers may not see a meaningful reduction in the use of psychotropic drugs for these symptoms in community dwelling people with dementia. Any reductions in antipsychotics may mean just a shift to even less efficacious and similarly toxic drugs (such as anticonvulsants and benzodiazepines). Rather than using reduction in antipsychotics as the only metric of "good management," we must see the inclusion of a thorough assessment of underlying causes and greater support for the real world implementation of non-pharmacologic interventions, including the training needed to educate care givers about behavioral and environmental approaches.

Finally, more efficient and less toxic biological treatments are needed. With advances in neuroimaging and biomarkers, it is hoped that better treatment targets can be identified.

At a time when society is spending huge amounts on research into cures for Alzheimer's disease (which will take decades to find), we cannot ignore the fundamental importance of helping families and people with dementia to manage the burdensome behavioral aspects of the disease.

Future research questions

- What specific brain areas, receptors, and neurotransmitters are involved in the neurobiology of the behavioral and psychological symptoms of dementia? Such knowledge could be used to improve pharmacologic and non-pharmacologic treatments
- What are the mechanisms by which behavioral and environmental approaches create benefits, such as stress reduction and increased tolerance of frustration? The results of such research could be used to tailor interventions more accurately
- How can behavioral and environmental approaches be better integrated into standard clinical care? What would be the cost? Is the cost offset by savings from reducing potentially preventable hospital admissions and early institutionalization?

Notes

HCK and LNG were supported in part by R01NR014200. CGL was supported in part by the Johns Hopkins Alzheimer's Disease Research Center (P50AG005146).

Competing interests: We have read and understood the BMJ policy on declaration of interests and declare the following: HCK has received grant support through the National Institutes of Health (NIH) and Department of Veterans Affairs. LNG has received grant support through NIH, Alzheimer's Association; she is a member on the FallAdvisory Committee for Phillips Lifeline and has received honorariums for various speaking engagements. CGL has received grant support (re-

search or continuing medical education) from the National Institute of Mental Health, the National Institute on Aging, Associated Jewish Federation of Baltimore, Weinberg Foundation, Forest, GlaxoSmithKline, Eisai, Pfizer, AstraZeneca, Lilly, Ortho-McNeil, Bristol-Myers, Novartis, the National Football League (NFL), Elan, and Functional Neuromodulation;he is a consultant or adviser for AstraZeneca, GlaxoSmithKline, Eisai, Novartis, Forest, Supernus, Adlyfe, Takeda, Wyeth, Lundbeck, Merz, Lilly, Pfizer, Genentech, Elan, the NFL Players Association, NFL Benefits Office, Avanir, and Zinfandel and he has received honorariums or travel support from Pfizer, Forest, GlaxoSmithKline, and Health Monitor.

Provenance and peer review: Commissioned; externally peer reviewed.

Notes

Cite this as: *BMJ* 2015;350:h369

References

- 1. Finkel S, Costae Silva J, Cohen G, Miller S, Sartorius N. Behavioural and psychological signs and symptoms of dementia: a consensus statement on current knowledge and implications for research and treatment. *Int Psychogeriatr* 1996;8:497-500. [PubMed: 9154615]
- 2. Lyketsos CG, Carrillo MC, Ryan JM, Khachaturian AS, Trzepacz P, Amatniek J, et al. Neuropsychiatric symptoms in Alzheimer's disease. *Alzheimers Dement* 2011;7:532-9. [PMCID: PMC3299979] [PubMed: 21889116]
- 3. Kales HC, Chen P, Blow FC, Welsh DE, Mellow AM. Rates of clinical depression diagnosis, functional impairment, and nursing home placement in coexisting dementia and depression. *Am J Geriatr Psychiatry* 2005;13:441-9. [PubMed: 15956263]
- 4. Yaffe K, Fox P, Newcomer R, Sands L, Lindquist K, Dane K, et al. Patient and caregiver characteristics and nursing home placement in patients with dementia. *JAMA* 2002;287:2090-7. [PubMed: 11966383]
- 5. Wancata J, Windhaber J, Krautgartner M, Alexandrowicz R. The consequences of non-cognitive symptoms of dementia in medical hospital departments. *Int J Psychiatry Med* 2003;33:257-71. [PubMed: 15089007]
- 6. Borson S, Raskind MA. Clinical features and pharmacologic treatment of behavioral symptoms of Alzheimer's disease. *Neurology* 1997;48:S17-24. [PubMed: 9153156]
- 7. Clyburn LD, Stones MJ, Hadjistavropoulos T, Tuokko H. Predicting caregiver burden and depression in Alzheimer's disease. *J Gerontol B Psychol Sci Soc Sci* 2000;55:S2-13. [PubMed: 10728125]
- 8. Van Den Wijngaart MA, Vernooij-Dassen MJ, Felling AJ. The influence of stressors, appraisal and personal conditions on the burden of spousal caregivers of persons with dementia. *Aging Ment Health* 2007;11:626-36. [PubMed: 18074250]
- 9. Prince M, Guerchet, M, Prina, M. Policy brief for heads of government: the global impact of dementia 2013-2050. Alzheimer's Disease International, 2013. www.alz.co.uk/research/GlobalImpactDementia2013.pdf.
- 10. Schulz R, Patterson TL. Caregiving in geriatric psychiatry. Am J Geriatr Psychiatry 2004;12:234-7. [PubMed: 15126223]
- 11. Alzheimer's Association. 2014 Alzheimer's disease facts and figures. *Alzheimers Dement* 2014;10:e47-92. [PubMed: 24818261]

- 12. Steinberg M, Shao H, Zandi P, Lyketsos CG, Welsh-Bohmer KA, Norton MC, et al. Point and 5-year period prevalence of neuropsychiatric symptoms in dementia: the Cache County Study. *Int J Geriatr Psychiatry* 2008;23:170-7. [PMCID: PMC2932652] [PubMed: 17607801]
- 13. Spalletta G, Musicco M, Padovani A, Perri R, Fadda L, Canonico V, et al. Neuropsychiatric symptoms and syndromes in a large cohort of newly diagnosed, untreated patients with Alzheimer disease. *Am J Geriatr Psychiatry* 2010;18:1026-35. [PubMed: 20808086]
- 14. Finkel SI, Burns A. Behavioral and psychological symptoms of dementia (BPSD): a clinical and research update. *Int Psychogeriatr* 2000;12:9-12.
- 15. Lyketsos CG. Neuropsychiatric symptoms (behavioral and psychological symptoms of dementia) and the development of dementia treatments. *Int Psychogeriatr* 2007;19:409-20. [PubMed: 17346363]
- 16. Kunik ME, Snow AL, Davila JA, Steele AB, Balasubramanyam V, Doody RS, et al. Causes of aggressive behavior in patients with dementia. *J Clin Psychiatry* 2010;71:1145. [PubMed: 20361896]
- 17. Savva G, Zaccai J, Matthews F, Davidson J, McKeith I, Brayne C. Prevalence, correlates and course of behavioural and psychological symptoms of dementia in the population. *Br J Psychiatry* 2009;194:212-9. [PubMed: 19252147]
- 18. Tucker I. Management of inappropriate sexual behaviors in dementia: a literature review. *Int Psychogeriatr* 2010;22:683-92. [PubMed: 20226113]
- 19. Joller P, Gupta N, Seitz DP, Frank C, Gibson M, Gill SS. Approach to inappropriate sexual behaviour in people with dementia. *Can Fam Physician* 2013;59:255-60. [PMCID: PMC3596201] [PubMed: 23486794]
- 20. Kaufer DI, Cummings JL, Ketchel P, Smith V, MacMillan A, Shelley T, et al. Validation of the NPI-Q, a brief clinical form of the Neuropsychiatric Inventory. *J Neuropsychiatry Clin Neurosci* 2000;12:233. [PubMed: 11001602]
- 21. Rockwood K, Mitnitski A, Richard M, Kurth M, Kesslak P, Abushakra S. Neuropsychiatric symptom clusters targeted for treatment at earlier versus later stages of dementia. *Int J Geriatr Psychiatry* 2014, published online 14 May. [PubMed: 24798635]
- 22. Marra C, Quaranta D, Zinno M, Misciagna S, Bizzarro A, Masullo C, et al. Clusters of cognitive and behavioral disorders clearly distinguish primary progressive aphasia from frontal lobe dementia, and Alzheimer's disease. *Dement Geriatr Cogn Dis* 2007;24:317-26. [PubMed: 17851236]
- 23. Nyatsanza S, Shetty T, Gregory C, Lough S, Dawson K, Hodges J. A study of stereotypic behaviours in Alzheimer's disease and frontal and temporal variant frontotemporal dementia. *J Neurol Neurosurg Psychiatry* 2003;74:1398-402. [PMCID: PMC1757381] [PubMed: 14570833]
- 24. Staekenborg SS, Su T, van Straaten EC, Lane R, Scheltens P, Barkhof F, et al. Behavioural and psychological symptoms in vascular dementia; differences between small- and large-vessel disease. *J Neurol Neurosurg Psychiatry* 2010;81:547-51. [PubMed: 19965852]
- 25. Lyketsos CG, Sheppard JM, Rabins PV. Dementia in elderly persons in a general hospital. *Am J Psychiatry* 2000;157:704-7. [PubMed: 10784461]
- 26. Aalten P, de Vugt ME, Jaspers N, Jolles J, Verhey FR. The course of neuropsychiatric symptoms in dementia. Part I: findings from the two-year longitudinal Maasbed study. *Int J Geriatr Psychiatry* 2005;20:523-30. [PubMed: 15920712]

- 27. Aalten P, de Vugt ME, Jaspers N, Jolles J, Verhey FR. The course of neuropsychiatric symptoms in dementia. Part II: relationships among behavioural sub-syndromes and the influence of clinical variables. *Int J Geriatr Psychiatry* 2005;20:531-6. [PubMed: 15920706]
- 28. Ryu S-H, Katona C, Rive B, Livingston G. Persistence of and changes in neuropsychiatric symptoms in Alzheimer disease over 6 months: the LASER-AD study. *Am J Geriatr Psychiatry* 2005;13:976-83. [PubMed: 16286441]
- 29. Jorm AF. History of depression as a risk factor for dementia: an updated review. *Aust N Z J Psychiatry* 2001;35:776-81. [PubMed: 11990888]
- 30. Devanand D, Sano M, Tang M-X, Taylor S, Gurland BJ, Wilder D, et al. Depressed mood and the incidence of Alzheimer's disease in the elderly living in the community. *Arch Gen Psychiatry* 1996;53:175-82. [PubMed: 8629893]
- 31. Rabins P, Schwartz S, Tschanz J, Corcoran C, Black B, Fauth E, et al. Risk factors for severe dementia from a population-based sample of incident Alzheimer's disease: the Cache County Dementia Progression Study. *Alzheimers Dement* 2011;7:S356.
- 32. Beeri MS, Werner P, Davidson M, Noy S. The cost of behavioral and psychological symptoms of dementia (BPSD) in community dwelling Alzheimer's disease patients. *Int J Geriatr Psychiatry* 2002;17:403-8. [PubMed: 11994927]
- 33. Murman D, Chen Q, Powell M, Kuo S, Bradley C, Colenda C. The incremental direct costs associated with behavioral symptoms in AD. *Neurology* 2002;59:1721-9. [PubMed: 12473759]
- 34. De Vugt ME, Stevens F, Aalten P, Lousberg R, Jaspers N, Winkens I, et al. Do caregiver management strategies influence patient behaviour in dementia? *Int J Geriatr Psychiatry* 2004;19:85-92. [PubMed: 14716704]
- 35. Schulz R, O'Brien AT, Bookwala J, Fleissner K. Psychiatric and physical morbidity effects of dementia caregiving: prevalence, correlates, and causes. *Gerontologist* 1995;35:771-91. [PubMed: 8557205]
- 36. Gitlin LN, Winter L, Dennis MP, Hodgson N, Hauck WW. Targeting and managing behavioral symptoms in individuals with dementia: a randomized trial of a nonpharmacological intervention. *J Am Geriatr Soc* 2010;58:1465-74. [PMCID: PMC2955191] [PubMed: 20662955]
- 37. Mesulam M-M. From sensation to cognition. Brain 1998;121:1013-52. [PubMed: 9648540]
- 38. Levy R, Dubois B. Apathy and the functional anatomy of the prefrontal cortex–basal ganglia circuits. *Cerebral Cortex* 2006;16:916-28. [PubMed: 16207933]
- 39. Geda YE, Schneider LS, Gitlin LN, Miller DS, Smith GS, Bell J, et al. Neuropsychiatric symptoms in Alzheimer's disease: past progress and anticipation of the future. *Alzheimers Dement* 2013;9:602-8. [PMCID: PMC3766403] [PubMed: 23562430]
- 40. Mesulam M-M. Principles of behavioral neurology: Oxford University Press, USA, 1985.
- 41. Mesulam M. Principles of behavioral and cognitive neurology. Oxford University Press, 2000.
- 42. Mesulam M. Large-scale neurocognitive networks and distributed processing for attention, language, and memory. *Ann Neurol* 1990;28:597-613. [PubMed: 2260847]
- 43. Nowrangi MA, Lyketsos CG, Rosenberg PB. Principles and management of neuropsychiatric symptoms in Alzheimer's dementia. *Alzheimers Res Ther* 2015;7:1-10. [PMCID: PMC4571139] [PubMed: 27391771]
- 44. Hodgson NA, Gitlin LN, Winter L, Czekanski K. Undiagnosed illness and neuropsychiatric behaviors in community residing older adults with dementia. *Alzheimer Dis Assoc Disord* 2011;25:109. [PMCID: PMC3035741] [PubMed: 20921879]

- 45. Caspi E, Silverstein NM, Porell F, Kwan N. Physician outpatient contacts and hospitalizations among cognitively impaired elderly. *Alzheimers Dement* 2009:30-42. [PubMed: 19118807]
- 46. Maslow K. Dementia and serious coexisting medical conditions: a double whammy. *Nurs Clin North Am* 2004;39:561-79. [PubMed: 15331302]
- 47. Husebo BS, Ballard C, Cohen-Mansfield J, Seifert R, Aarsland D. The response of agitated behavior to pain management in persons with dementia. *Am J Geriatr Psychiatry* 2014;22:708-17. [PubMed: 23611363]
- 48. Husebo BS, Ballard C, Sandvik R, Nilsen OB, Aarsland D. Efficacy of treating pain to reduce behavioural disturbances in residents of nursing homes with dementia: cluster randomised clinical trial. *BMJ* 2011;343:d4065. [PMCID: PMC3137923] [PubMed: 21765198]
- 49. Algase DL, Beck C, Kolanowski A, Whall A, Berent S, Richards K, et al. Need-driven dementia-compromised behavior: An alternative view of disruptive behavior. *Am J Alzheimers Dis Other Dement* 1996;11:10.
- 50. Colling K, Buettner L. Simple pleasures. Interventions from the need-driven dementia-compromised behavior model. *J Gerontol Nurs* 2002;28:16-20. [PubMed: 12382455]
- 51. Von Gunten A, Pocnet C, Rossier J. The impact of personality characteristics on the clinical expression in neurodegenerative disorders—a review. *Brain Res Bull* 2009;80:179-91. [PubMed: 19616079]
- 52. Ballard CG, Gauthier S, Cummings JL, Brodaty H, Grossberg GT, Robert P, et al. Management of agitation and aggression associated with Alzheimer disease. *Nat Rev Neurol* 2009;5:245-55. [PubMed: 19488082]
- 53. Pinquart M, Sörensen S. Differences between caregivers and noncaregivers in psychological health and physical health: a meta-analysis. *Psychol Aging* 2003;18:250. [PubMed: 12825775]
- 54. Clare L, Wilson BA, Carter G, Breen K, Berrios GE, Hodges JR. Depression and anxiety in memory clinic attenders and their carers: implications for evaluating the effectiveness of cognitive rehabilitation interventions. *Int J Geriatr Psychiatry* 2002;17:962-7. [PubMed: 12325058]
- 55. Adkins VK. Treatment of depressive disorders of spousal caregivers of persons with Alzheimer's disease: a review. *Am J Alzheimers Dis Other Dement* 1999;14:289-93.
- 56. Cooper C, Katona C, Orrell M, Livingston G. Coping strategies and anxiety in caregivers of people with Alzheimer's disease: the LASER-AD study. *J Affect Disord* 2006;90:15-20. [PubMed: 16337688]
- 57. Cooper C, Balamurali T, Selwood A, Livingston G. A systematic review of intervention studies about anxiety in caregivers of people with dementia. *Int J Geriatr Psychiatry* 2006;22:181-8. [PubMed: 17006872]
- 58. Livingston G, Mahoney R, Regan C, Katona C. The caregivers for Alzheimer's disease problems scale (CAPS): development of a new scale within the LASER-AD study. *Age Ageing* 2005;34:287-90. [PubMed: 15863413]
- 59. Conde-Sala JL, Turró-Garriga O, Calvó-Perxas L, Vilalta-Franch J, Lopez-Pousa S, Garre-Olmo J. Three-year trajectories of caregiver burden in Alzheimer's disease. *J Alzheimers Dis* 2014;42:623-33. [PubMed: 24919767]
- 60. De Vugt ME, Nicolson NA, Aalten P, Lousberg R, Jolle J, Verhey FR. Behavioral problems in dementia patients and salivary cortisol patterns in caregivers. *J Neuropsychiatry Clin Neurosci* 2005;17:201-7. [PubMed: 15939974]
- 61. Norton MC, Piercy KW, Rabins PV, Green RC, Breitner JC, Østbye T, et al. Caregiver-recipient closeness and symptom progression in alzheimer disease. The Cache County Dementia Progression Study. *J Gerontol Ser B Psychol Sci Social Sci* 2009;64:560-8. [PMCID: PMC2728091] [PubMed: 19564210]

- 62. Gitlin LN, Rose K. Factors associated with caregiver readiness to use nonpharmacologic strategies to manage dementiarelated behavioral symptoms. *Int J Geriatr Psychiatry* 2014;29:93-102. [PMCID: PMC3989482] [PubMed: 23653143]
- 63. Hall G, Buckwalter K. Progressively lowered stress threshold: a conceptual model for care of adults with Alzheimer's disease. *Arch Psychiatr Nurs* 1987;1:399. [PubMed: 3426250]
- 64. Smith M, Hall GR, Gerdner L, Buckwalter KC. Application of the progressively lowered stress threshold model across the continuum of care. *Nurs Clin North Am* 2006;41:57. [PubMed: 16492454]
- 65. Barris R, Kielhofner G, Levine R, Neville A. Occupation as interaction with the environment. In: Kielhofner IG, ed. A model of human occupation: theory and application. Williams & Wilkins, 1985:42-62.
- 66. Corcoran MA, Gitlin LN. Dementia management: an occupational therapy home-based intervention for caregivers. *Am J Occupat Ther* 1992;46:801-8. [PubMed: 1514566]
- 67. American Geriatrics Society. Five things physicians and patients should question. In: Choosing wisely. ABIM Foundation, 2013.
- 68. National Institute for Health and Care Excellence. Dementia: supporting people with dementia and their carers in health and social care. 2012. www.nice.org.uk/guidance/cg42.
- 69. Ouslander J, Bartels S, Beck C, Beecham N, Burger S, Clark T, et al. Consensus statement on improving the quality of mental health care in US nursing homes: Management of depression and behavioral symptoms associated with dementia. *J Am Geriatr Soc* 2003;51:1287-98. [PubMed: 12919243]
- 70. American Psychiatric Association. Five things physicians and patients should question. In: choosing wisely. ABIM Foundation, 2013.
- 71. Molinari V, Chiriboga D, Branch LG, Cho S, Turner K, Guo J, et al. Provision of psychopharmacological services in nursing homes. *J Gerontol Ser B Psychol Sci Soc Sci* 2010;65:57-60. [PubMed: 19846475]
- 72. Cohen-Mansfield J, Juravel-Jaffe A, Cohen A, Rasooly I, Golander H. Physicians' practice and familiarity with treatment for agitation associated with dementia in Israeli nursing homes. *Int Psychogeriatr* 2013;25:236-44. [PubMed: 23174135]
- 73. Cohen-Mansfield J. Nonpharmacological interventions for persons with dementia. Alzheimers Care Today 2005;6:129-45.
- 74. Kong EH, Evans LK, Guevara JP. Nonpharmacological intervention for agitation in dementia: a systematic review and meta-analysis. *Aging Ment Health* 2009;13:512-20. [PubMed: 19629775]
- 75. O'Connor DW, Ames D, Gardner B, King M. Psychosocial treatments of behavior symptoms in dementia: a systematic review of reports meeting quality standards. *Int Psychogeriatr* 2009;21:225-40. [PubMed: 18814806]
- 76. O'Neil ME, Freeman M, Portland V. A systematic evidence review of non-pharmacological interventions for behavioral symptoms of dementia. Department of Veterans Affairs, 2011. [PubMed: 21634073]
- 77. Burns A, Perry E, Holmes C, Francis P, Morris J, Howes M-J, et al. A double-blind placebo-controlled randomized trial of Melissa officinalis oil and donepezil for the treatment of agitation in Alzheimer's disease. *Dement Geriatr Cogn Disord* 2011;31:158-64. [PubMed: 21335973]
- 78. Chung J, Lai C, Chung P, French H. Snoezelen for dementia. *Cochrane Database Syst Rev* 2002;4:CD003152. [PMCID: PMC9002239] [PubMed: 12519587]
- 79. Clare L, Woods R, Moniz Cook E, Orrell M, Spector A. Cognitive rehabilitation and cognitive training for early-stage Alzheimer's disease and vascular dementia. *Cochrane Database Syst Rev* 2003;4:CD003260. [PubMed: 14583963]

- 80. Forbes D, Morgan D, Bangma J, Peacock S, Adamson J. Light therapy for managing sleep, behaviour, and mood disturbances in dementia. *Cochrane Database Syst Rev* 2009;4:CD003946. [PubMed: 15106228]
- 81. Thorgrimsen L, Spector A, Wiles A, Orrell M. Aromatherapy for dementia. *Cochrane Database Syst Rev* 2003;3:CD003150. [PubMed: 12917949]
- 82. Vink A, Birks J, Bruinsma M, Scholten R. Music therapy for people with dementia. *Cochrane Database Syst Rev* 2004;3:CD003477. [PubMed: 15266489]
- 83. Teri L, Gibbons LE, McCurry SM, Logsdon RG, Buchner DM, Barlow WE, et al. Exercise plus behavioral management in patients with Alzheimer disease: a randomized controlled trial. *JAMA* 2003;290:2015-22. [PubMed: 14559955]
- 84. Teri L, Logsdon RG. Identifying pleasant activities for Alzheimer's disease patients: the pleasant events schedule-AD. *Gerontologist* 1991;31:124-7. [PubMed: 2007468]
- 85. Al Jurdi RK, Schulberg HC, Greenberg RL, Kunik ME, Gildengers A, Sajatovic M, et al. Characteristics associated with inpatient versus outpatient status in older adults with bipolar disorder. *J Geriatr Psychiatry Neurol* 2012;25:62-8. [PMCID: PMC3623950] [PubMed: 22467848]
- 86. Forbes D, Thiessen EJ, Blake CM, Forbes SC, Forbes S. Exercise programs for people with dementia. *Cochrane Database Syst Rev* 2013;12:CD006489. [PubMed: 24302466]
- 87. Thuné-Boyle ICV, Iliffe S, Cerga-Pashoja A, Lowery D, Warner J. The effect of exercise on behavioral and psychological symptoms of dementia: towards a research agenda. *Int Psychogeriatr* 2012;24:1046-57. [PubMed: 22172121]
- 88. Forbes D, Forbes S, Morgan DG, Markle-Reid M, Wood J, Culum I. Physical activity programs for persons with dementia. *Cochrane Database Syst Rev* 2008;3:CD006489. [PubMed: 18646158]
- 89. Nguyen VT, Love AR, Kunik ME. Preventing aggression in persons with dementia. *Geriatrics* 2008;63:21-6. [PubMed: 18998764]
- 90. Hansen NV, Jorgensen T, Ortenblad L. Massage and touch for dementia. *Cochrane Database Syst Rev* 2006;4:CD004989. [PMCID: PMC6823223] [PubMed: 17054228]
- 91. Sloane PD, Hoeffer B, Mitchell CM, McKenzie DA, Barrick AL, Rader J, et al. Effect of person-centered showering and the towel bath on bathing-associated aAggression, agitation, and discomfort in nursing home residents with dementia: a randomized, controlled trial. *J Am Geriatr Soc* 2004;52:1795-804. [PubMed: 15507054]
- 92. Belle SH, Burgio L, Burns R, Coon D, Czaja SJ, Gallagher-Thompson D, et al. Enhancing the quality of life of dementia caregivers from different ethnic or racial groups. *Ann Intern Med* 2006;145:727-38. [PMCID: PMC2585490] [PubMed: 17116917]
- 93. Nichols LO, Martindale-Adams J, Burns R, Graney MJ, Zuber J. Translation of a dementia caregiver support program in a health care system—REACH VA. *Arch Intern Med* 2011;171:353-9. [PubMed: 21357811]
- 94. Gitlin LN. Tailored activities to manage neuropsychiatric behaviors in persons with dementia and reduce caregiver burden: a randomized pilot study. *Am J Geriatr Psychiatry* 2008;16:229-39. [PMCID: PMC2803044] [PubMed: 18310553]
- 95. Gitlin LN, Winter L, Dennis MP, Hodgson N, Hauck WW. A biobehavioral home-based intervention and the well-being of patients with dementia and their caregivers. *JAMA* 2010;304:983-91. [PMCID: PMC4091681] [PubMed: 20810376]
- 96. Brodaty H, Arasaratnam C. Meta-analysis of nonpharmacological interventions for neuropsychiatric symptoms of dementia. *Am J Psychiatry* 2012;169:946-53. [PubMed: 22952073]

- 97. Schneider L, Tariot P, Dagerman K, Davis S, Hsiao J, Ismail MS, et al. Effectiveness of atypical antipsychotic drugs in patients with Alzheimer's disease. *N Engl J Med* 2006;355:1525-38. [PubMed: 17035647]
- 98. Courtney C, Farrell D, Gray R, Hills R, Lynch L, Sellwood E, et al. Long-term donepezil treatment in 565 patients with Alzheimer's disease (AD2000): randomised double-blind trial. *Lancet* 2004;363:2105. [PubMed: 15220031]
- 99. Gitlin LN, Liebman J, Winter L. Are environmental interventions effective in the management of Alzheimer's disease and related disorders?: a synthesis of the evidence. *Alzheimers Care Today* 2003;4:85-107.
- 100. Gitlin LN, Corcoran M, Winter L, Boyce A, Hauck WW. A randomized, controlled trial of a home environmental intervention. *Gerontologist* 2001;41:4-14. [PubMed: 11220813]
- 101. Gitlin LN, Belle SH, Burgio LD, Czaja SJ, Mahoney D, Gallagher-Thompson D, et al. Effect of multicomponent interventions on caregiver burden and depression: the REACH multisite initiative at 6-month follow-up. *Psychol Aging* 2003;18:361-74. [PMCID: PMC2583061] [PubMed: 14518800]
- 102. Cooke ML, Moyle W, Shum DH, Harrison SD, Murfield JE. A randomized controlled trial exploring the effect of music on agitated behaviours and anxiety in older people with dementia. *Aging Men Health* 2010;14:905-16. [PubMed: 20635236]
- 103. Sink KM, Holden KF, Yaffe K. Pharmacological treatment of neuropsychiatric symptoms of dementia: a review of the evidence. *JAMA* 2005;293:596-608. [PubMed: 15687315]
- 104. Lonergan E, Luxenberg J, Colford J, Birks J. Haloperidol for agitation in dementia. *Cochrane Database Syst Rev* 2002;2:CD002852. [PubMed: 12076456]
- 105. Schneider LS, Pollock VE, Lyness SA. A metaanalysis of controlled trials of neuroleptic treatment in dementia. *J Am Geriatr Soc* 1990;38:553-63. [PubMed: 1970586]
- 106. Pollock BG, Mulsant BH, Rosen J, Sweet RA, Mazumdar S, Bharucha A, et al. Comparison of citalopram, perphenazine, and placebo for the acute treatment of psychosis and behavioral disturbances in hospitalized, demented patients. *Am J Psychiatry* 2002;159:460-5. [PubMed: 11870012]
- 107. Stotsky B. Multicenter study comparing thioridazine with diazepam and placebo in elderly, nonpsychotic patients with emotional and behavioral disorders. *Clin Therapeut* 1983;6:546-59. [PubMed: 6380725]
- 108. Schneider LS, Dagerman K, Insel PS. Efficacy and adverse effects of atypical antipsychotics for dementia: meta-analysis of randomized, placebo-controlled trials. *Am J Geriatr Psychiatry* 2006;14:191-210. [PubMed: 16505124]
- 109. Ballard C, Howard R. Neuroleptic drugs in dementia: benefits and harm. *Nat Rev Neurosci* 2006;7:492-500. [PubMed: 16715057]
- 110. Katz I, de Deyn P-P, Mintzer J, Greenspan A, Zhu Y, Brodaty H. The efficacy and safety of risperidone in the treatment of psychosis of Alzheimer's disease and mixed dementia: a meta-analysis of 4 placebo-controlled clinical trials. *Int J Geriatr Psychiatry* 2007;22:475-84. [PubMed: 17471598]
- 111. Yury CA, Fisher JE. Meta-analysis of the effectiveness of atypical antipsychotics for the treatment of behavioural problems in persons with dementia. *Psychother Psychosom* 2007;76:213-8. [PubMed: 17570959]
- 112. Sultzer D, Davis S, Tariot P, Dagerman K, Lebowitz B, Lyketsos C, et al. Clinical symptom responses to atypical antipsychotic medications in Alzheimer's disease: phase 1 outcomes from the CATIE-AD effectiveness trial. *Am J Psychiatry* 2008;165:844-54. [PMCID: PMC2714365] [PubMed: 18519523]
- 113. Tune LE, Steele C, Cooper T. Neuroleptic drugs in the management of behavioral symptoms of Alzheimer's disease. *Psychiatr Clin North Am* 1991:14:353-73. [PubMed: 1676507]

- 114. Reilly J, Ayis S, Ferrier I, Jones S, Thomas S. QTc-interval abnormalities and psychotropic drug therapy in psychiatric patients. *Lancet* 2000;355:1048-52. [PubMed: 10744090]
- 115. American Association for Clinical Endocrinologists, North American Association for the Study of Obesity. Consensus development conference on antipsychotic drugs and obesity and diabetes. *Diabetes Care* 2004;27:596-601. [PubMed: 14747245]
- 116. Douglas IJ, Smeeth L. Exposure to antipsychotics and risk of stroke: self controlled case series study. *BMJ* 2008;337:a1227. [PMCID: PMC2526549] [PubMed: 18755769]
- 117. US Food and Drug Administration. Deaths with antipsychotics in elderly patients with behavioral disturbances. 2005. www.fda.gov/drugs/drugsafety/postmarketdrugsafety/informationforpatientsandproviders/ucm053171.
- 118. Gill SS, Bronskill SE, Normand SL, Anderson GM, Sykora K, Lam K, et al. Antipsychotic drug use and mortality in older adults with dementia. *Ann Intern Med* 2007;146:775-86. [PubMed: 17548409]
- 119. Schneeweiss S, Setoguchi S, Brookhart A, Dormuth C, Wang PS. Risk of death associated with the use of conventional versus atypical antipsychotic drugs among elderly patients. *CMAJ* 2007;176:627-32. [PMCID: PMC1800321] [PubMed: 17325327]
- 120. Schneider LS, Dagerman KS, Insel P. Risk of death with atypical antipsychotic drug treatment for dementia: meta-analysis of randomized placebo-controlled trials. *JAMA* 2005;294:1934-43. [PubMed: 16234500]
- 121. Wang PS, Schneeweiss S, Avorn J, Fischer MA, Mogun H, Solomon DH, et al. Risk of death in elderly users of conventional vs. atypical antipsychotic medications. *N Engl J Med* 2005;353:2335-41. [PubMed: 16319382]
- 122. Kales HC, Valenstein M, Kim HM, McCarthy JF, Ganoczy D, Cunningham F, et al. Mortality risk in patients with dementia treated with antipsychotics versus other psychiatric medications. *Am J Psychiatry* 2007;164:1568-76; quiz 623. [PubMed: 17898349]
- 123. Simoni-Wastila L, Ryder PT, Qian J, Zuckerman IH, Shaffer T, Zhao L. Association of antipsychotic use with hospital events and mortality among Medicare beneficiaries residing in long-term care facilities. *Am J Geriatr Psychiatry* 2009;17:417-27. [PMCID: PMC3773714] [PubMed: 19390299]
- 124. Raivio MM, Laurila JV, Strandberg TE, Tilvis RS, Pitkälä KH. Neither atypical nor conventional antipsychotics increase mortality or hospital admissions among elderly patients with dementia: a two-year prospective study. *Am J Geriatr Psychiatry* 2007;15:416-24. [PubMed: 17463191]
- 125. Lopez OL, Becker JT, Chang Y-F, Sweet RA, Aizenstein H, Snitz B, et al. The long-term effects of conventional and atypical antipsychotics in patients with probable Alzheimer's disease. *Am J Psychiatry* 2013;170:1051-8. [PMCID: PMC3990263] [PubMed: 23896958]
- 126. Kales HC, Kim HM, Zivin K, Valenstein M, Seyfried LS, Chiang C, et al. Risk of mortality among individual antipsychotics in patients with dementia. *Am J Psychiatry* 2012;169:71. [PMCID: PMC4269551] [PubMed: 22193526]
- 127. Bains J, Birks J, Dening T. Antidepressants for treating depression in dementia. *Cochrane Database Syst Rev* 2002;4:CD003944. [PubMed: 12519625]
- 128. Lyketsos CG, DelCampo L, Steinberg M, Miles Q, Steele CD, Munro C, et al. Treating depression in Alzheimer disease: efficacy and safety of sertraline therapy, and the benefits of depression reduction: the DIADS. *Arch Gen Psychiatry* 2003;60:737-46. [PubMed: 12860778]

- 129. Sepehry AA, Lee PE, Hsiung GYR, Beattie BL, Jacova C. Effect of selective serotonin reuptake inhibitors in Alzheimer's disease with comorbid depression. *Drugs Aging* 2012;29:793-806. [PubMed: 23079957]
- 130. Magai C, Kennedy G, Cohen CI, Gomberg D. A controlled clinical trial of sertraline in the treatment of depression in nursing home patients with late-stage Alzheimer's disease. *Am J Geriatr Psychiatry* 2001;8:66-74. [PubMed: 10648297]
- 131. Petracca GM, Chemerinski E, Starkstein SE. A double-blind, placebo-controlled study of fluoxetine in depressed patients with Alzheimer's disease. *Int Psychogeriatr* 2001;13:233-40. [PubMed: 11495397]
- 132. Rozzini L, Vicini Chilovi B, Conti M, Bertoletti E, Zanetti M, Trabucchi M, et al. Efficacy of SSRIs on cognition of Alzheimer's disease patients treated with cholinesterase inhibitors. *Int Psychogeriatr* 2010;22:114-9. [PubMed: 19552831]
- 133. Banerjee S, Hellier J, Dewey M, Romeo R, Ballard C, Baldwin R, et al. Sertraline or mirtazapine for depression in dementia (HTA-SADD): a randomised, multicentre, double-blind, placebo-controlled trial. *Lancet* 2011;378:403-11. [PubMed: 21764118]
- 134. Rosenberg PB, Martin BK, Frangakis C, Mintzer JE, Weintraub D, Porsteinsson AP, et al. Sertraline for the treatment of depression in Alzheimer disease. *Am J Geriatr Psychiatry* 2010;18:136-45. [PMCID: PMC2842121] [PubMed: 20087081]
- 135. Seitz DP, Adunuri N, Gill SS, Gruneir A, Herrmann N, Rochon P. Antidepressants for agitation and psychosis in dementia. *Cochrane Database Syst Rev* 2011;2:CD008191. [PubMed: 21328305]
- 136. Porsteinsson AP, Drye LT, Pollock BG, Devanand D, Frangakis C, Ismail Z, et al. Effect of citalopram on agitation in Alzheimer disease: the CitAD randomized clinical trial. *JAMA* 2014;311:682-91. [PMCID: PMC4086818] [PubMed: 24549548]
- 137. Pollock BG, Mulsant BH, Rosen J, Mazumdar S, Blakesley RE, Houck PR, et al. A double-blind comparison of citalopram and risperidone for the treatment of behavioral and psychotic symptoms associated with dementia. *Am J Geriatr Psychiatry* 2007;15:942-52. [PubMed: 17846102]
- 138. Ballard C, Corbett A. Management of neuropsychiatric symptoms in people with dementia. *CNS Drugs* 2010;24:729-39. [PubMed: 20806986]
- 139. Kirby D, Harrigan S, Ames D. Hyponatraemia in elderly psychiatric patients treated with selective serotonin reuptake inhibitors and venlafaxine: a retrospective controlled study in an inpatient unit. *Int J Geriatr Psychiatry* 2002;17:231-7. [PubMed: 11921151]
- 140. Drye LT, Spragg D, Devanand DP, Frangakis C, Marano C, Meinert CL, et al. Changes in QTc interval in the citalopram for agitation in Alzheimer's disease (CitAD) randomized trial. *PLoS One* 2014;9:e98426. [PMCID: PMC4051660] [PubMed: 24914549]
- 141. Zivin K, Pfeiffer PN, Bohnert AS, Ganoczy D, Blow FC, Nallamothu BK, et al. Evaluation of the FDA warning against prescribing citalopram at doses exceeding 40 mg. *Am J Psychiatry* 2013;170:642-50. [PubMed: 23640689]
- 142. Konovalov S, Muralee S, Tampi R. Anticonvulsants for the treatment of behavioral and psychological symptoms of dementia: a literature review. *Int Psychogeriatr* 2008;20:293-308. [PubMed: 18047764]
- 143. Tariot PN, Erb R, Podgorski CA, Cox C, Patel S, Jakimovich L, et al. Efficacy and tolerability of carbamazepine for agitation and aggression in dementia. *Am J Psychiatry* 1998;155:54-61. [PubMed: 9433339]
- 144. Olin JT, Fox LS, Pawluczyk S, Taggart NA, Schneider LS. A pilot randomized trial of carbamazepine for behavioral symptoms in treatment-resistant outpatients with Alzheimer disease. *Am J Geriatr Psychiatry* 2001;9:400-5. [PubMed: 11739066]

- 145. Dols A, Sienaert P, van Gerven H, Schouws S, Stevens A, Kupka R, et al. The prevalence and management of side effects of lithium and anticonvulsants as mood stabilizers in bipolar disorder from a clinical perspective: a review. *Int Clin Psychopharmacology* 2013;28:287-96. [PubMed: 23873292]
- 146. Trinh N, Hoblyn J, Mohanty S, Yaffe K. Efficacy of cholinesterase inhibitors in the treatment of neuropsychiatric symptoms and functional impairment in Alzheimer disease: a meta-analysis. *JAMA* 2003;289:210. [PubMed: 12517232]
- 147. Howard R, Juszczak E, Ballard C, Bentham P, Brown R, Bullock R, et al. Donepezil for the treatment of agitation in Alzheimer's disease. *N Engl J Med* 2007;357:1382-92. [PubMed: 17914039]
- 148. McKeith I, Del Ser T, Spano P, Emre M, Wesnes K, Anand R, et al. Efficacy of rivastigmine in dementia with Lewy bodies: a randomised, double-blind, placebo-controlled international study. *Lancet* 2000;356:2031-6. [PubMed: 11145488]
- 149. Dubois B, Tolosa E, Katzenschlager R, Emre M, Lees AJ, Schumann G, et al. Donepezil in Parkinson's disease dementia: a randomized, double-blind efficacy and safety study. *Move Disord* 2012;27:1230-8. [PubMed: 22915447]
- 150. Rolinski M, Fox C, Maidment I, McShane R. Cholinesterase inhibitors for dementia with Lewy bodies, Parkinson's disease dementia and cognitive impairment in Parkinson's disease. *Cochrane Database Syst Rev* 2012;3:CD006504. [PMCID: PMC8985413] [PubMed: 22419314]
- 151. Gauthier S, Loft H, Cummings J. Improvement in behavioural symptoms in patients with moderate to severe Alzheimer's disease by memantine: a pooled data analysis. *Int J Geriatr Psychiatry* 2008;23:537-45. [PubMed: 18058838]
- 152. Wilcock G, Ballard C, Cooper J, Loft H. Memantine for agitation/aggression and psychosis in moderately severe to severe Alzheimer's disease: a pooled analysis of 3 studies. *J Clin Psychiatry* 2008;69:341-8. [PubMed: 18294023]
- 153. McShane R, Areosa Sastre A, Minakaran N. Memantine for dementia. *Cochrane Database Syst Rev* 2006;2:CD003154. [PubMed: 16625572]
- 154. Fox C, Crugel M, Maidment I, Auestad BH, Coulton S, Treloar A, et al. Efficacy of memantine for agitation in Alzheimer's dementia: a randomised double-blind placebo controlled trial. *PLoS One* 2012;7:e35185. [PMCID: PMC3342281] [PubMed: 22567095]
- 155. Kaduszkiewicz H, Zimmermann T, Beck-Bornholdt H-P, van den Bussche H. Cholinesterase inhibitors for patients with Alzheimer's disease: systematic review of randomised clinical trials. *BMJ* 2005;331:321-7. [PMCID: PMC1183129] [PubMed: 16081444]
- 156. Hogan D, Bailey P, Black S, Carswell A, Chertkow H, Clarke B, et al. Diagnosis and treatment of dementia: 5. Nonpharmacologic and pharmacologic therapy for mild to moderate dementia. *CMAJ* 2008;179:1019. [PMCID: PMC2572644] [PubMed: 18981443]
- 157. Peisah C, Chan D, McKay R, Kurrle S, Reutens S. Practical guidelines for the acute emergency sedation of the severely agitated older patient. *Intern Med J* 2011;41:651-7. [PubMed: 21899680]
- 158. Wang LYMD, Shofer JBMS, Rohde KRN, Hart KLPAC, Hoff DJPAC, McFall YHRP, et al. Prazosin for the treatment of behavioral symptoms in patients with Alzheimer disease with agitation and aggression. *Am J Geriatr Psychiatry* 2009;17:744-51. [PMCID: PMC2842091] [PubMed: 19700947]
- 159. Pope LE, Schoedel KA, Bartlett C, Sellers EM. A study of potential pharmacokinetic and pharmacodynamic interactions between dextromethorphan/quinidine and memantine in healthy volunteers. *Clin Drug Invest* 2012;32:e1-15. [PMCID: PMC3714141] [PubMed: 22712629]

- 160. Cohen-Mansfield J, Marx MS, Rosenthal AS. A description of agitation in a nursing home. *J Gerontol* 1989;44:M77-84. [PubMed: 2715584]
- 161. Reisberg B, Auer S, Monteiro I. Behavioural pathology in Alzheimer's disease (BEHAVE-AD) rating scale. *Int Psychogeriatr* 1996;8:301-8. [PubMed: 9154579]
- 162. Gitlin LN, Marx KA, Stanley IH, Hansen BR, Van Haitsma KS. Assessing neuropsychiatric symptoms in people with dementia: a systematic review of measures. *Int Psychogeriatr* 2014;26:1805-48. [PMCID: PMC4435793] [PubMed: 25096416]
- 163. Cummings J, Mega M, Gray K, Rosenberg-Thompson S, Carusi D, Gornbein J. The Neuropsychiatric Inventory: comprehensive assessment of psychopathology in dementia. *Neurology* 1994;44:2308-14. [PubMed: 7991117]
- 164. Gitlin LN, Kales HC, Lyketsos CG. Managing behavioral symptoms in dementia using nonpharmacologic approaches: an overview. *JAMA* 2012;308:2020. [PMCID: PMC3711645] [PubMed: 23168825]
- 165. Kales HC, Gitlin LN, Lyketsos CG. Management of the neuropsychiatric symptoms of dementia in clinical settings: recommendations from a multidisciplinary expert panel. *J Am Geriatr Soc* 2014;62:762-9. [PMCID: PMC4146407] [PubMed: 24635665]
- 166. Hodgson N, Gitlin LN, Dennis MP, Winter L, Hauck WW. Relationship of pain to behavioral and psychiatric symptoms in older community residing adults with dementia. *Clin J Pain* [forthcoming]. [PMCID: PMC3995132] [PubMed: 24281271]
- 167. Gitlin LN. Good news for dementia care: caregiver interventions reduce behavioral symptoms in people with dementia and family distress. *Am J Psychiatry* 2012;169:894-7. [PubMed: 22952069]
- 168. Gitlin LN. The cost-effectiveness of a nonpharmacologic intervention for individuals with dementia and family caregivers: the tailored activity program. *Am J Geriatr Psychiatry* 2010;18:510-9. [PMCID: PMC2938079] [PubMed: 20847903]
- 169. Hogan DB, Bailey P, Black S, Carswell A, Chertkow H, Clarke B, et al. Diagnosis and treatment of dementia: 4. Approach to management of mild to moderate dementia. *CMAJ* 2008;179:787-93. [PMCID: PMC2553866] [PubMed: 18838454]
- 170. Declercq T, Petrovic M, Azermai M, Vander Stichele R, De Sutter AI, van Driel ML, et al. Withdrawal versus continuation of chronic antipsychotic drugs for behavioural and psychological symptoms in older people with dementia. *Cochrane Database Syst Rev* 2013;3:CD007726. [PubMed: 23543555]
- 171. APA Council on Geriatric Psychiatry. Resource document on the use of antipsychotic medications to treat behavioral disturbances in persons with dementia. APA official actions. 2014. www.psychiatry.org/practice/professional-interests/geriatric-psychiatry/geriatric-practice.

Figures and Tables

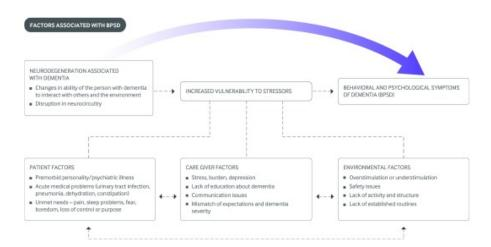


Fig 1 Conceptual model describing how interactions between the person with dementia, care giver, and environmental factors cause behavioral and psychological symptoms of dementia (BPSD)

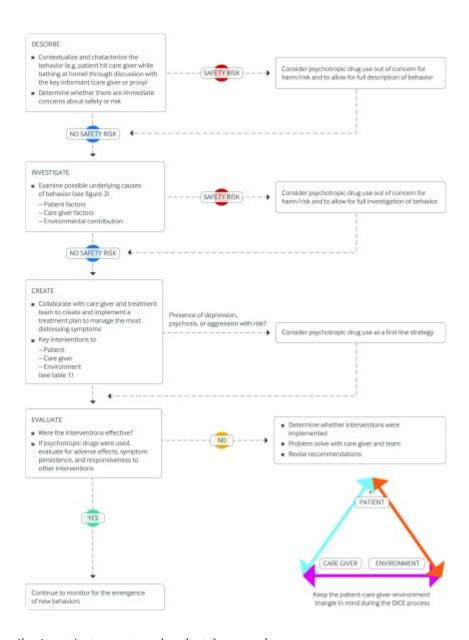


Fig 2 The DICE (describe, investigate, create, and evaluate) approach

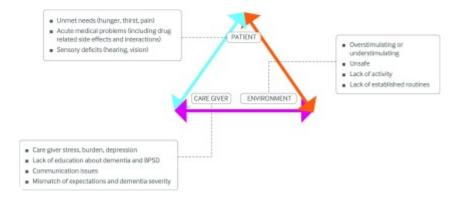


Fig 3 Modifiable causes of behavioral and psychological symptoms of dementia

Modifiable factor	Intervention example
PATIENT	
Unmet needs	Make sure the person with dementia is getting enough sleep and rest Deal with fear, hunger, toilet needs
Acute medical problems	Talk to the person's doctor about whether symptoms could have physical (e.g. urinary tract infection or pain) causes or be the result of a drug interaction or side effect
Sensory deficits	Encourage use of eyeglasses or hearing aids; have vision and hearing assessed
CARE GIVER	
Care giver stress, burden, depression	Care givers need to care for themselves by exercising regularly, getting help with care responsibilities, attending their own doctor's appointments, and using stress reduction techniques
Education	Understand that behaviors are not intentional or "on purpose" but are the consequence of a brain disease
Communication	 Use a calm voice Do not use open ended questions Keep it simple – do not over explain or discuss what events will be happening in the future Limit the number of choice offered
ENVIRONMENT	
Overstimulating or understimulating environment	Regulate the amount of stimulation in the home by decluttering the environment, limiting the number of people in the home, and reducing noise by turning off radios and television sets
Unsafe environment	Make sure the person does not have access to anything (e.g. sharp objects) that could cause harm to themselves or others
Lack of activity	Keep the person engaged in activities that match interests and capabilites Relax the rules – there is no right or wrong way to perform an activity if the person is safe
Lack of structure or established routines	Establish daily routines Changing the time, location, or sequence of dialy activities can trigger outbursts Allow enough time for activities Trying to rush activities can also trigger behaviors

Fig 4 Examples of "create" interventions